

# WORLD SAILING OFFSHORE SPECIAL REGULATIONS

COMPILED AT 27 Jan 2017

Extract for Race Category 3 Monohulls

Because this is an extract not all paragraph numbers are present

# JANUARY 2016- DECEMBER 2017 including updates January 2017 © ORC Ltd. 2002, amendments 2003-2015 © World Sailing Limited

Version 0.2 - 26 January 2017

#### Copyright

When reprinting these regulations National Authorities and Race Organizers should:-

- request copyright permission from World Sailing and ORC Ltd (normally given free of charge)
- $\bullet$  display a copyright acknowledgement with the reprint (similar to © ORC Ltd. 2002, amendments 2003-2017 © World Sailing Limited)
- make any amendments by deleting contrary provisions and indicating that changes have been made
- supply a copy of the reprint to each of World Sailing and ORC Ltd

Official interpretations shall take precedence over these Special Regulations and will be indexed, numbered, dated and displayed on the World Sailing web site www.sailing.org/specialregs

#### Language & Abbreviations Used

Mo - Monohull

Mu - Multihull

" \*\* " means the item applies to all types of boat in all Categories except 5 for which see Appendix B or 6 for which see Appendix C.

#### RED TYPE indicates significant changes in 2016 and 2017

 $Guidance\ notes\ and\ recommendations\ have\ been\ removed\ from\ the\ Regulations\ and\ are\ available\ on\ www.sailing.org/documents/offshorespecialregs/index.php$ 

#### The use of the masculine gender shall be taken to mean either gender

#### Administration

The Offshore Special Regulation are administered by the World Sailing Special Regulation Sub-Committee whose terms of reference are as follows: (www.sailing.org/regulations)

World Sailing Regulation 6.9.8.3 - The Special Regulations Sub-Committee shall:

(a) be responsible for the maintenance, revision and changes to the World Sailing Offshore Special Regulations governing offshore racing, under licence from ORC Ltd. Such changes shall be biennial with revised editions published in January of each even year, except that matters of an urgent nature affecting safety may be dealt with by changes to the Regulations on a shorter time scale;

(b) monitor developments in offshore racing relative to the standards of safety and seaworthiness.

Any queries please E-Mail: technical@isaf.co.uk

# **SECTION 1 - FUNDAMENTAL AND DEFINITIONS**

	1.01	Purpose and Use
**	1.01.1	The purpose of the Offshore Special Regulations (OSR) is to establish uniform minimum equipment, accommodation and training standards for monohull and multihull (excluding proa) boats racing offshore.
**	1.01.2	The OSR do not replace, but rather supplement, the requirements of governmental authority, Classification Society certification, the Racing Rules of Sailing (RRS), Equipment Rules of Sailing(ERS), class rules and Rating Systems.
**	1.01.3	Use of the OSR does not guarantee total safety of the boat and her crew. Particular attention is drawn to the description of OSRs for inshore racing which includes that adequate shelter and or effective rescue is available all along the course. This is not included in more onerous OSR categories.
	1.02	Responsibility of Person in Charge
**	1.02.1	Under RRS 4 the responsibility for a boat's decision to participate in a race or continue racing is hers alone. The safety of a boat and her crew is the sole and inescapable responsibility of the Person in Charge who shall do his best to ensure that the boat is fully found, thoroughly seaworthy and manned by an experienced and appropriately trained crew who are physically fit to face bad weather. The person in charge shall also assign a person to take over his responsibilities in the event of his incapacitation.
**	1.02.2	Neither the establishment of the OSR, nor their use by Organizing Authorities, nor the inspection of a boat under the OSR in any way limits or reduces the complete and unlimited responsibility of the Person in Charge.
**	1.02.3	By participating in a race conducted under the OSR, the person in charge, each competitor and boat owner agrees to reasonably cooperate with the organizing authority and World Sailing in the development of an independent incident report as specified in 2.02
	1.03	Definitions, Abbreviations, Word Usage
**	1.03.1	Definitions of Terms used in this document

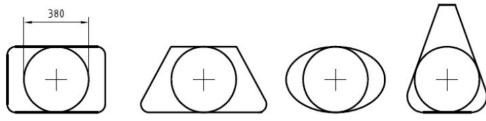
Table 1 - Definitions

#	Pound force (lbf)
ABS	American Bureau of Shipping
Age Date	Month/year of first launch
AIS	Automatic Identification Systems
CEN	Comité Européen de Normalisation
Coaming	The part of the cockpit, including the transverse after limit, over which water would run when the boat is floating level and the cockpit is filled to overflowing
COLREGS	International Regulations for Preventing Collisions at Sea
Contained Cockpit	A cockpit where the combined area open aft to the sea is less than 50% maximum cockpit depth x maximum cockpit width
CPR	Cardio-Pulmonary Resuscitation
Crewmember	Every person on board
DSC	Digital Selective Calling
EN	European Norm
EPIRB	Emergency Position-Indicating Radio Beacon
ERS	ISAF - Equipment Rules of Sailing
FA Station	The transverse station at which the upper corner of the transom meets the sheerline.
First Launch	Month & year of first launch of the individual boat
Foul-Weather Suit	Clothing designed to keep the wearer dry and may consist of one piece or several
GMDSS	Global Maritime Distress & Safety System
GNSS	Global Navigation Satellite System
GPIRB	EPIRB, with integral GPS position-fixing
GPS	Global Positioning System
Hatch	The term hatch includes the entire hatch assembly including the lid or cover as part of that assembly
НМРЕ	High Modulus Polyethylene (Dyneema®/Spectra® or equivalent)
IMO	International Maritime Organisation
IMSO	The International Mobile Satellite Organisation, the independent, intergovernmental organisation that oversees Inmarsat's performance of its Public Service Obligations for the GMDSS and reports on these to IMO
INMARSAT	Inmarsat Global Limited is the private company that provides GMDSS satellite distress and safety communications, plus general communications via voice, fax and data
ISAF	International Sailing Federation- (now World Sailing)
ISO	International Standard Organization or International Organization for Standardization.
ITU	International Telecommunications Union
Jackstay	A securely fastened webbing or rope which permits a crewmember to move from one part of the boat to another without having to unclip a safety harness tether.
Lifeline	Rope or wire line rigged as guardrail / guardline around the deck
LH	Hull Length as defined by the ERS
LSA	IMO International Life-Saving Appliance Code
LWL	(Length of) loaded waterline

Monohull	A boat with one hull	
Moveable Ballast	Material carried for the sole purpose of increasing weight and/or influencing stability and/or trim and which may be moved transversely but not varied in weight while a boat is racing	
Multihull	A boat with more than one hull	
Open Cockpit	A cockpit that is not a Contained Cockpit.	
ORC	Offshore Racing Congress (formerly Offshore Racing Council)	
OSR	Offshore Special Regulation(s)	
Permanently Installed	The item is effectively built-in by e.g. bolting, welding, glassing etc. and may not be removed for or during racing.	
PLB	Personal Locator Beacon	
Primary Launch	Month & Year of first launch of the first boat of the production series or first launch of a non-series boat	
Proa	Asymmetric Catamaran	
Rode	Rope, chain, or a combination of both, which is used to connect an anchor to the boat.	
RRS	ISAF - Racing Rules of Sailing	
Safety Line	A tether used to connect a safety harness to a strong point	
SAR	Search and Rescue	
SART	Search and Rescue Transponder	
Securely Fastened	Held strongly in place by a method (e.g. rope lashings, wing-nuts) which will safely retain the fastened object in severe conditions including a 180° capsize and allows for the item to be removed and replaced during racing	
SOLAS	Safety of Life at Sea Convention	
SSS	The Safety and Stability Screening numeral	
Static Ballast	Material carried for the sole purpose of increasing weight and/or to influencing stability and/or trim and which is not moved or varied in weight while a boat is racing	
Static Safety Line	A safety line (usually shorter than a safety line carried with a harness) kept clipped on at a work-station	
STIX	ISO 12217-2 Stability Index	
Variable Ballast	Water carried for the sole purpose of influencing stability and/or trim and which may be varied in weight and/or moved while a boat is racing.	
Waterline	The water surface when the boat is floating in measurement trim	
World Sailing	formerly the International Sailing Federation or ISAF	

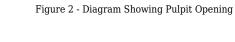
**	1.03.2	The words "shall" and "must" are mandatory, and "should" and "may" are permissive.
**	1.03.3	The word "yacht" shall be taken as fully interchangeable with the word "boat".
		SECTION 2 - APPLICATION & GENERAL REQUIREMENTS
	2.01	Categories of Events
**		Organizing Authorities shall select from one of the following categories and may modify the $OSR$ to suit local conditions
	2.01.4	Category 3
MoMu3		Races across open water, most of which is relatively protected or close to shorelines.
	2.02	Incident Reporting
		The Organizing Authority of a race will establish whether any incidents occurred, which if reported would be likely to be relevant to evolving the Offshore Special Regulations, the plan review process, or in increasing safety. The Organizing Authority will follow any guidelines issued by World Sailing concerning incident reporting.
	2.03	Inspection
**		A boat may be inspected at any time. If she fails to comply with the OSR her entry may be rejected or she will be subject to protest
	2.04	General Requirements
**	2.04 2.04.1	All equipment required by OSR shall:
**		•
	2.04.1	All equipment required by OSR shall:
**	2.04.1 a)	All equipment required by OSR shall: function properly
**	2.04.1 a) b)	All equipment required by OSR shall: function properly be regularly checked, cleaned and serviced
*** ***	2.04.1 a) b) c)	All equipment required by OSR shall: function properly be regularly checked, cleaned and serviced when not in use be stowed in conditions in which deterioration is minimised
** ** **	2.04.1 a) b) c) d)	All equipment required by OSR shall:  function properly  be regularly checked, cleaned and serviced  when not in use be stowed in conditions in which deterioration is minimised  be readily accessible
**  **  **  **	2.04.1 a) b) c) d)	All equipment required by OSR shall:  function properly  be regularly checked, cleaned and serviced  when not in use be stowed in conditions in which deterioration is minimised  be readily accessible  be of a type, size and capacity suitable and adequate for the intended use and size of the boat.
**  **  **  **	2.04.1 a) b) c) d)	All equipment required by OSR shall:  function properly  be regularly checked, cleaned and serviced  when not in use be stowed in conditions in which deterioration is minimised  be readily accessible  be of a type, size and capacity suitable and adequate for the intended use and size of the boat.  Heavy items shall be permanently installed or securely fastened
**  **  **  **  **  **	2.04.1 a) b) c) d)	All equipment required by OSR shall:  function properly  be regularly checked, cleaned and serviced  when not in use be stowed in conditions in which deterioration is minimised  be readily accessible  be of a type, size and capacity suitable and adequate for the intended use and size of the boat.  Heavy items shall be permanently installed or securely fastened  SECTION 3 - STRUCTURAL FEATURES, STABILITY, FIXED EQUIPMENT

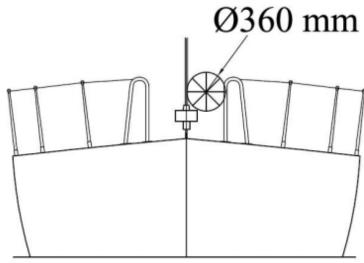
**	3.01.2	Equipped with shrouds and at least one forestay that shall remain connected to the mast and the boat while racing
	3.02	Watertight Integrity of a Boat
**	3.02.1	Essentially watertight and all openings shall be capable of being immediately secured. Centreboard, daggerboard trunks and the like shall not open into the interior of a hull except via a watertight maintenance hatch with the opening entirely above the Waterline
	3.04	Stability - Monohulls
Mo3		Able to demonstrate compliance with ISO $12217-2*$ design category B or higher, either by EC Recreational Craft Directive certification having obtained the CE mark or the designer's declaration
		$\ast$ The latest effective version of ISO 12217-2 should be used unless the boat was already designed to a previous version
Mo0,1,2,3	3.04.2	Where compliance in accordance with $3.04.1$ cannot be demonstrated, able to demonstrate either:
Mo3	a)	i a minimum STIX value of 23; and
Mo3		ii AVS not less than 130 - $0.005*m$ , but always >= $95°$ , (where "m" is the mass of the boat in the minimum operating condition as defined by ISO 12217-2); and
Mo3		iii a minimum righting energy not less than $m*AGZ>57000$ (where AGZ is the positive area under the righting lever curve in the minimum operating condition, expressed in kg metre degrees from upright to AVS); or
Extract Mo3	b)	Stability Index in ORC Rating System of not less than 103; or
Extract Mo3	c)	IRC SSS Base value of not less than 15
	3.06	Exits - Monohulls
Mo0,1,2,3,4	3.06.1	At least two exits if $8.5\ m$ ( $28'$ ) LH and greater and with a Primary Launch after 1994. One exit shall be located forward of the foremost mast except where structural features prevent its installation
Mo0,1,2,3,4	3.06.2	The following minimum clear hatch openings if First Launch after 2013:
Mo0,1,2,3,4	a)	a circular hatch with diameter 450 mm (18"); or
Mo0,1,2,3,4	b)	any other shape with minimum dimension of 380 mm (15") and minimum area of 0.18 $m^2$ (1.9 $ft^2$ ) (see figure 1)
Mo0,1,2,3,4		Figure 1 - Measurements of Minimum Clear Opening



	3.08	Hatches & Companionways
**	3.08.1	Hatch covers forward of the maximum beam station shall not open toward the interior of the boat, except hatches in the side of a coachroof or ports having an area of less than $0.071~\text{m}^2$ (110 in <sup>2</sup> )
**	3.08.2	Hatches not conforming with 3.08.1 shall be clearly labelled and used in accordance with the following instruction "NOT TO BE OPENED AT SEA" $$
**	3.08.3	A hatch, including a hatch over a locker shall be:
**	a)	permanently attached and capable of being firmly shut immediately and remaining firmly shut in a $180^{\circ}$ capsize
Mo0,1,2,3,4	b)	above the water when the boat is heeled 90°
Mo0,1,2,3,4		A boat may have a maximum of two hatches on each side of centerline that do not conform to the requirement in b), provided that the opening of each is less than $0.071^2$ m (110 in <sup>2</sup> )
**	3.08.4	Companionway hatches:
**	a)	fitted with a strong securing arrangement which shall be operable from the exterior and interior even when the boat is inverted
**	b)	blocking devices:
**	i	capable of being retained in position with the hatch open or shut
**	ii	secured to the boat (e.g. by lanyard) for the duration of the race
**	iii	permit exit in the event of inversion
Mo0,1,2,3,4	3.08.5	if a monohull with Open Cockpit(s):
Mo0,1,2,3,4	a)	a companionway sill that does not extend below the local sheerline; or

Mo0,1,2,3,4	b)	a companionway in full compliance with ISO 11812 category A	
Mo0,1,2,3,4	3.08.6	if a monohull with Contained Cockpit(s) where the companionway extends below the local sheerline, panels capable of blocking the companionway up to the level of the local sheerline whilst giving access to the interior.	
	3.09	Cockpits	
**	3.09.1	Cockpits that self-drain quickly by gravity at all angles of heel and are permanently incorporated as an integral part of the boat	
**	3.09.2	A cockpit sole at least $2\%$ LWL above the waterline (or in IMS boats with First Launch before 2003, at least $2\%$ L above the waterline)	
**	3.09.3	A bow, lateral, central or stern well is a cockpit for the purposes of OSR 3.09	
**	3.09.7	Cockpit Volume	
**		The maximum combined volume below lowest coamings of all contained cockpits shall be:	
Extract MoMu2,3,4		primary launch before April 1992: 9% (LWL x maximum beam x freeboard abreast the cockpit)	
**	b)	primary launch after March 1992 as above for the appropriate category except that "lowest coamings" shall not include any aft of the FA station and no extension of a cockpit aft of the working deck shall be included in calculation of cockpit volume	
	3.09.8	Cockpit Drains	
**		Cockpit drain cross section area of unobstructed openings (after allowance for screens if fitted) shall be at least that of:	
**	a)	$2\ x\ 25\ mm$ (1") diameter or equivalent for a boat less than 8.5 m (28') LH	
**	b)	$4 \times 20 \text{ mm}$ (3/4") diameter or equivalent for a boat 8.5 m (28') LH or greater	
	3.10	Sea Cocks or Valves	
**		$Permanently\ installed\ sea\ cocks\ or\ valves\ on\ all\ through-hull\ openings\ below\ the\ waterline\ except\ for\ integral\ deck\ scuppers\ and\ instrument\ through-hulls$	
	3.11	Sheet Winches	
**		Sheet winches mounted in such a way that an operator is not required to be substantially below deck	
	3.12	Mast Step	
**		The heel of a keel stepped mast securely fastened to the mast step or adjoining structure	
	3.14	Pulpits, Stanchions, Lifelines	
**	3.14.1	The perimeter of the deck surrounded by system of lifelines and pulpits as follows:	
**	a)	Continuous lifelines fixed only at (or near) the bow and stern. However a gate on each side of a boat is permitted. Except at its end fittings and at gates, the movement of a lifeline in a fore-and-aft direction shall not be constrained. Temporary sleeving shall not modify tension in the lifeline.	
**	b)	Minimum heights of lifelines and pulpit rails above the working deck and vertical openings:	
**	i	upper: 600 mm (24")	
**	ii	intermediate: 230 mm (9")	
**	iii	vertical opening: no greater than 380 mm (15") except that on a boat with a Primary Launch before 1993 where it shall be no greater than 560 mm (22")	
MoMu3,4	iv	a boat less than $8.5\ m$ ( $28'$ ) LH may use a single lifeline system with a height between $450\ mm$ ( $18"$ ) and $560\ mm$ ( $22"$ )	
**	c)	Lifelines permanently supported at intervals of not more than 2.2 m (7'-2 $1/2"$ ) and shall not pass outboard of supporting stanchions	
**	d)	Pulpit and stanchion bases permanently installed with pulpits and stanchions mechanically retained in their bases	
**	e)	The outside of pulpit and stanchion base tubes no further inboard from the edge of the working deck than $5\%$ of maximum beam or $150$ mm (6"), whichever is greater, nor further outboard than the edge of the working deck	
**	f)	Stanchions straight and vertical except that:	
**	i	within the first 50 mm (2") from the deck, stanchions shall not be displaced horizontally from the point at which they emerge from the deck or stanchion base by more than $10 \text{ mm}$ (3/8")	
**	ii	stanchions may be angled to not more than $10^\circ$ from vertical at any point above $50$ mm (2") from the deck	
**	g)	A bow pulpit may be open provided the opening between the pulpit and any part of the boat does not exceed 360 mm (14")	





**	h)	Lifelines may terminate at or pass through adequately braced stanchions set inside and overlapping the bow pulpit	
**	i)	When a deflecting force of 4 kg (8.8 $\#$ ) is applied to a lifeline at the mid-point of the longest span between supports that are aft of the mast, the deflection shall not exceed:	
**	i	50 mm (2") for an upper or single lifeline	
**	ii	120 mm (4 $\%$ ") for an intermediate lifeline	
	3.14.3	Spare number	
	3.14.4	Spare number	
	3,14.5	Spare number	
	3.14.6	Lifeline Specifications	
Mo0,1,2,3	<b>3.14.6</b> a)	Lifeline Specifications Lifelines of stranded stainless steel wire	
Mo0,1,2,3		•	
	a)	Lifelines of stranded stainless steel wire	
**	a) b)	Lifelines of stranded stainless steel wire  The minimum diameter is specified in table 8 below  Stainless steel lifelines shall be uncoated and used without close-fitting sleeving, however, temporary sleeving may	

Table 8 - Minimum Diameters

LOA	wire	HMPE rope (Single braid)	HMPE Core (Braid on braid)
under 8.5m (28')	3mm (1/8")	4mm (5/32")	4mm (5/32")
8.5m - 13m	4mm (5/32")	5mm (3/16")	5mm (3/16")
over 13m (42' 8")	5mm (3/16")	5mm (3/16")	5mm (3/16")

	3.17	Toe Rail or Foot - Stop	
Mo0,1,2,3	3.17.1	Permanently installed toe rail of minimum height $25~\text{mm}$ (1"), located as close as practicable to the stanchion bases, around the foredeck from abreast the mast	
Mo0,1,2,3	3.17.2	An additional lifeline of between 25-50 mm $(1-2")$ high is permitted in lieu of a toe rail on a boat with Primary Launch before 1984.	
	3.18	Toilet	
MoMu3,4	3.18.2	Permanently installed toilet or fitted bucket	
	3.19	Bunks	
MoMu1,2,3,4	3.19.2	Permanently installed bunks	
	3.20	Cooking Facilities	
MoMu0,1,2,3	3.20.1	Permanently installed cooking stove, capable of being operated safely at sea, with fuel shutoff control	

	3.21	Drinking Water Tanks & Drinking Water
	3.21.1	Drinking Water Tanks
MoMu2,3		Permanently installed delivery pump and water tank(s)
	3.21.3	Emergency Drinking Water
MoMu1,2,3		At least 91 (2.4 US Gal) of drinking water for emergency use in a dedicated and sealed container or container(s)
	3.22	Hand Holds
**		Adequate hand holds fitted below deck
	3.23	Bilge Pumps and Buckets
**	3.23.1 a)	two strong buckets, each with a lanyard and of at least 9 $\rm l$ (2.4 US Gal) capacity
Mo3Mu0,1,2		one permanently installed manual bilge pump
**	3.23.2	All required permanently installed bilge pumps shall be operable with all cockpit seats, hatches and companionways shut and with permanently installed discharge pipe(s) of sufficient capacity
**	3.23.3	Bilge pumps shall not be connected to cockpit drains and shall not discharge into a Closed Cockpit
**	3.23.4	Bilge pumps shall be readily accessible for maintenance and for clearing out debris
**	3.23.5	All removable bilge pump handles retained by a lanyard
	3.24	Compass
MoMu0,1,2,3		Marine magnetic compass capable of being used as a steering compass:
MoMu0,1,2,3,4	a)	$Permanently installed \ marine \ magnetic \ steering \ compass, independent \ of \ any \ power \ supply, \ correctly \ adjusted \ with \ deviation \ card$
MoMu0,1,2,3	b)	a second compass which may be hand-held and/or electronic
	3.25	Halyards.
**		A minimum of two halyards, each capable of hoisting a sail, on each mast
	3.27	Navigation Lights
**	3.27.1	mounted above sheerline and so that they will not be masked by sails or the heeling of the boat
**	3.27.2	having light intensity meeting COLREGS. When incandescent bulbs are used the minimum power rating shall be:
**	a)	For LH less than 12 m (39'-4"), 10 W
**	b)	For LH 12 m (39'-4") and greater, 25 W
MoMu0,1,2,3	3.27.3	reserve lights having the same specifications as above, and that can be powered independently
**	3.27.4	spare bulbs (not required for LED)
	3.28	Engines, Generators, Fuel
	3.28.1	Propulsion Engines
**	a)	engines and associated systems installed in accordance with their manufacturers' guidelines and suitable for the size and intended use of the boat $\frac{1}{2}$
MoMu0,1,2,3	b)	an engine which provides a minimum speed in knots of (1.8 x $\sqrt{LWL}$ in metres) or ( $\sqrt{LWL}$ in feet)
Mo3	c)	either an inboard or outboard engine, with associated tanks and fuel supply systems, all securely fastened
**	d)	an inboard engine shall have a permanently installed exhaust, cooling system, fuel supply, fuel tank(s) and shall have adequate heavy weather protection
	3.28.2	Generator
**		If an optional generator separate from the propulsion engine is carried, it shall be installed in accordance with the manufacturer's guidelines
	3.28.3	Fuel Systems
MoMu0,1,2,3	a)	All fuel tanks shall be rigid (but may have permanently installed flexible linings) and shall have a shutoff valve
MoMu0,1,2,3	b)	At the start a boat shall carry sufficient fuel to meet charging requirements for the duration of the race and to motor at the above minimum speed for at least 8 hours
	3.28.4	Battery Systems
MoMu0,1,2,3	a)	a dedicated engine starting battery when an electric starter is the only method for starting the engine
MoMu0,1,2,3	b)	batteries installed after 2011 shall be of the sealed type from which liquid electrolyte cannot escape

	3.29	Communications Equipment, GPS, Radar, AIS
MoMu0,1,2,3	3.29.01	a marine radio transceiver with an emergency antenna when the regular antenna depends upon the mast
MoMu0,1,2,3	3.29.02	if the marine radio transceiver is a VHF:
MoMu0,1,2,3	a)	a minimum rated output power of 25 W
MoMu3		a masthead antenna and co-axial feeder cable with not more than 40% power loss (Loss Estimator)
MoMu1,2,3	c)	be DSC capable if installed after 2015
MoMu1,2,3	d)	DSC capable VHF transceivers shall be programmed with an assigned MMSI (unique to the boat), be connected to a GPS receiver and be capable of making distress alert calls as well as sending and receiving a DSC position report with another DSC equipped station
MoMu1,2,3,4	3.29.05	a hand-held marine VHF transceiver, watertight or with a waterproof cover. When not in use to be stowed in a grab bag or emergency container (see OSR $4.21$ )
**	3.29.06	a second radio receiver, which may be the handheld VHF in 3.29.5 above, capable of receiving weather bulletins
MoMu3	3.29.08	a GPS
		SECTION 4 - PORTABLE EQUIPMENT
		A boat shall have:
	4.01	Sail Letters & Numbers
**	4.01.1	Identification on sails which complies with RRS 77 and RRS Appendix G
MoMu0,1,2,3	4.01.2	An alternative means of displaying identification as required under RRS Appendix G for a mainsail, to be displayed when none of the numbered sails are set
	4.02	Search and Rescue Visibility
	4.03	Soft Wood Plugs
**		A tapered soft wood plug stowed adjacent to every through-hull opening
	4.04	Jackstays and Clipping Points
MoMu0,1,2,3		Permanently Installed fittings for jackstay ends and clipping points
MoMu0,1,2,3	4.04.1	Jackstays which shall:
MoMu0,1,2,3	a)	enable a crewmember to move readily between the working areas on $deck$ and the $cockpit(s)$ with the minimum of clipping and unclipping operations
MoMu0,1,2,3	b)	have a breaking strength of 2040 kg (4500#) and be uncoated and non-sleeved stainless steel 1 x 19 wire of minimum diameter 5 mm (3/16"), webbing or HMPE rope
MoMu0,1,2,3	4.04.2	Clipping points which shall:
MoMu0,1,2,3	a)	be adjacent to stations such as the helm, sheet winches and masts, where crewmembers work
MoMu0,1,2,3	b)	enable a crewmember to clip on before coming on deck and unclip after going below
MoMu0,1,2,3	c)	enable two-thirds of the crew to be simultaneously clipped on without depending on jackstays
	4.05	Fire Fighting Equipment
**	4.05.1	A fire blanket adjacent to every cooking device with an open flame
MoMu1,2,3		2 fire extinguishers, each with 2 kg each of dry powder or equivalent, in different parts of the boat
	4.06	Anchors
MoMu1,2,3		2 un-modified anchors that meet the anchor manufacturer's recommendation based on the boat's dimensions with suitable combination of chain and rope, ready for immediate assembly, and ready for deployment within 5 minutes except that for a boat less than $8.5 \text{ m}$ ( $28$ ') LH there shall be 1 anchor meeting the same criteria.
	4.07	Flashlights and Searchlights
**		Watertight lights with spare batteries and bulbs as follows:
MoMu0,1,2,3	a)	a searchlight, suitable for searching for a person overboard at night and for collision avoidance
MoMu0,1,2,3	b)	a flashlight in addition to 4.07 a)
	4.08	First Aid Manual and First Aid Kit
**		A First Aid Manual and First Aid Kit. The contents and storage of the First Aid Kit shall reflect the likely conditions and duration of the passage, and the number of crew
	4.09	Foghorn
**		A foghorn

	4.10	Radar Reflector
**	4.10.1	A passive radar reflector with:
**	a)	octahedral circular plates of minimum diameter 30 cm (12"), or
**	b)	octahedral rectangular plates of minimum diagonal dimension $40~\mathrm{cm}$ ( $16"$ ), or
**	c)	a non-octahedral reflector with a documented Root Mean Square minimum Radar Cross Section (RCS) area of 2 $m^2$ (22 $\rm ft^2$ ) from 0-360° of azimuth and $\pm 20^\circ$ of heel
	4.11	Navigation Equipment
**		Navigational charts (not solely electronic), light list and chart plotting equipment
	4.12	Safety Equipment Location Chart
**		A safety equipment location diagram in durable waterproof material, clearly displayed in the main accommodation, marked with the location of principal items of safety equipment
	4.13	Depth, Speed and Distance Instruments
MoMu0,1,2,3	4.13.1	A knotmeter or distance measuring instrument (log)
MoMu,1,2,3,4	4.13.2	A depth sounder
	4.14	Spare Number
	4.15	Emergency Steering
MoMu0,1,2,3	4.15.1	An emergency tiller capable of being fitted to the rudder stock except when the principal method of steering is by means of an unbreakable metal tiller
MoMu0,1,2,3	4.15.2	A proven method of emergency steering with the rudder disabled
	4.16	Tools and Spare Parts
**	4.16.1	Tools and spare parts, suitable for the duration and nature of the passage
**	4.16.2	An effective means to quickly disconnect or sever the standing rigging from the boat
	4.17	Boat's name
**		The boat's name on miscellaneous buoyant equipment, such as lifejackets, cushions, lifebuoys, recovery slings, grab bags etc.
	4.18	Retro-reflective material
**		Marine grade retro-reflective material on lifebuoys, recovery slings, liferafts and lifejackets
	4.19	EPIRBs
	4.20	Liferafts
	4.20.1	Liferaft Construction
	4.20.2	Minimum Liferaft Equipment
	4.20.3	Liferaft Packing and Stowage
	4.20.4	Spare Number
	4.21	Grab Bags
**	f)	If a grab bag is provided it shall have inherent flotation, at least $0.1 \text{ m}^2$ (1 ft <sup>2</sup> ) area of fluorescent orange colour on the outside, shall be marked with the name of the boat, and shall have a lanyard and clip
	4.22	Crew Overboard Identification and Recovery
	4.22.1	Locator Beacons
	4.22.2	GPS Crew Overboard Position
**		Within reach of the helmsman and ready for instant use:
**	4.22.3	a lifebuoy with a self-igniting light and a drogue
**	4.22.6	Each inflatable lifebuoy and any automatic device shall be tested and serviced at intervals in accordance with its manufacturer's instructions
**	4.22.7	A heaving line, no less than 6 mm (1/4") diameter, 15 - 25 m (50 - 75') long, readily accessible to cockpit
MoMu0,1,2,3	4.22.8	A recovery sling which includes a:
MoMu0,1,2,3	a)	buoyant line of length no less than the shorter of 4 times LH or 36m (120')
MoMu0,1,2,3	b)	buoyancy section (horseshoe) with no less than 90 N (20#) buoyancy
MoMu0,1,2,3	c)	minimum strength capable to hoist a crewmember aboard

#### 4.23 Pyrotechnic and Light Signals

4.23.1 Pyrotechnic signals shall be provided conforming to SOLAS LSA Code Chapter III Visual Signals and not older than the stamped expiry date (if any) or if no expiry date stamped , not older than 4 years.

Table 13 - Pyrotechnics

Race Category	Red Hand Flares LSA III 3.2	Orange Smoke Flares LSA III 3.3
MoMu0,1,2,3	4	2
MoMu4		2

### 4.24 Spare Number

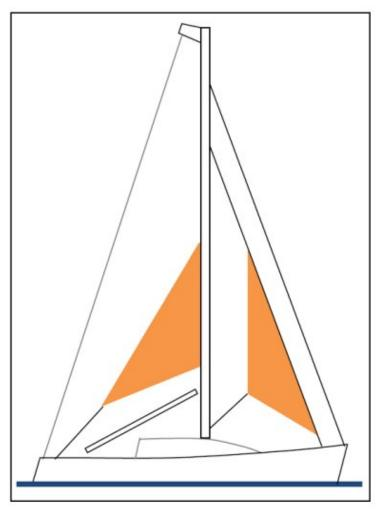
### 4.25 Cockpit Knife

A strong, sharp knife, sheathed and securely restrained shall be provided readily accessible from the deck or a cockpit.

### 4.26 Storm & Heavy Weather Sails

# 4.26.1 Design

Figure 3



**	a)	The material of the body of a storm sail purchased after 2013 shall have a highly-visible colour (e.g. dayglo pink, orange or yellow) $\frac{1}{2}$
**	b)	Aromatic polyamides, carbon and similar fibres shall not be used in a trysail or storm jib but HMPE and similar materials are permitted
**	c)	Sheeting positions on deck for each storm and heavy-weather sail
**	d)	Sheeting positions for the trysail independent of the boom
**	e)	Storm and heavy weather jib areas calculated as: (0.255 x luff length x (luff perpendicular + 2 x half width)) *
**		* Applies to sails made after 2011

	4.26.2	Sails
**		The maximum area of storm sails shall be lesser of the areas below or as specified by the boat designer or sailmaker
MoMu0,1,2,3	a)	A heavy-weather jib (or heavy-weather sail in a boat with no forestay) with:
**	i	area of 13.5% height of the foretriangle (IG) squared
**	ii	readily available means, independent of a luff groove, to attach to the stay
MoMu3	d)	either a storm trysail as defined in OSR $4.26.2\ c$ ), or mainsail reefing to reduce the luff by at least $40\%$
	4.28	Spare Number
	4.29	Deck Bags
		SECTION 5 - PERSONAL EQUIPMENT
**		Each crew member shall have:
	5.01	Lifejacket
**	5.01.1	A lifejacket which shall:
**	a)	
**	i)	if manufactured before 2012 comply with ISO $12402 - 3$ (Level 150) or equivalent, including EN $396$ or UL $1180$ and:
**		if inflatable have a gas inflation system
**		have crotch/thigh straps (ride up prevention system (RUPS))
**	ii	if manufactured after 2011 comply with ISO 12402-3 (Level 150) and be fitted with a whistle, lifting loop, reflective material automatic/manual gas inflation system
**		crotch/thigh straps (ride up prevention system (RUPS))
MoMu0,1,2,3	b)	have an emergency position indicating light in accordance with either ISO 12402-8 or SOLAS LSA code $2.2.3$
**	c)	be clearly marked with the boat's or wearer's name
MoMu0,1,2,3	d)	have a sprayhood in accordance with ISO 12402-8
MoMu0,1,2,3	5.01.2	A boat shall carry at least one gas inflatable lifejacket spare cylinder and, if appropriate, spare activation head for each type of lifejacket on board.
**	5.01.4	The person in charge shall personally check each lifejacket at least once annually.
	5.02	Safety Harness and Tethers
MoMu0,1,2,3	5.02.1	A harness that complies with ISO 12401 or equivalent and a tether that:
MoMu0,1,2,3	a)	is not more than 2 m (6'-6") in length
MoMu0,1,2,3	b)	complies with ISO 12401 (or EN 1095 if manufactured prior to 2010)
MoMu0,1,2,3	c)	have overload indicator flag embedded in the stitching
MoMu0,1,2,3	d)	be manufactured after 2000
MoMu0,1,2,3	5.02.2	30% of the crew shall have either: [from 1 January 2018 all crew shall have a mid-point snaphook on a 2m tether]
MoMu0,1,2,3	a)	a tether not more than 1 m (3'-3") long, or
MoMu0,1,2,3	b)	a mid-point snaphook on a 2 m (6'-6") tether
MoMu0,1,2,3	5.02.3	A tether which has been overloaded shall be replaced
	5.07	Survival Equipment
		SECTION 6 - TRAINING
MoMu3	6.01.1	When there are only two crewmembers, at least one shall have undertaken training as in OSR $6.01$
	6.01.3	Spare Number
	6.02	Spare Number
	6.03	Spare Number
	6.04	Routine Training On-Board
**		Crews shall practice the drill for Crew-Overboard Recovery at least annually

	6.05	Medical Training
MoMu3,4	6.05.3	At least one member of the crew shall be familiar with First Aid procedures, hypothermia, drowning, cardio-pulmonary resuscitation and relevant communications systems
	6.06	Diving Training
		APPENDICES TO SPECIAL REGULATIONS
		Appendix A - Moveable and Variable Ballast
		Appendix B - For Inshore Racing
		Appendix C - For Inshore Dinghy Racing
		Appendix D - A guide to ISO and other Standards
		Appendix E - World Sailing Code for the organisation of Oceanic Races
		Appendix F - Standard Inspection Card
		Appendix G - Model Training Course
		Appendix H - Model First Aid Training Course
		Appendix J - Hypothermia
		Appendix K - Drogues and sea anchors

Any queries please E-Mail:  $\underline{technical@sailing.org}$